April 21, 2022 04:00 AM GMT

## **IDEA**

### Cryptocurrency | Global

# Buying a Coffee with Crypto

It is becoming easier to pay for everyday items with cryptocurrency through debit cards, payment apps and other tech. High Bitcoin transaction costs can be eliminated with a scaling solution called the Lightning Network. A recent announcement may allow most large retailers in the US to accept crypto. So can bitcoin become a widely used currency?

If you have enjoyed the new cryptocurrency research offering, we would appreciate your vote in the Institutional Investor poll for the Payments and Thematics categories.

Make it easy and they will come. Today few people use bitcoin or other cryptocurrencies to pay for everyday goods. There are two main logistical hurdles: transaction costs are high, and the merchants selling goods don't accept cryptocurrency as a medium of payment. That is now changing. At the Bitcoin 2022 conference, the payments company Strike announced a partnership with NCR and Blackhawk, which could mean that a large number of physical stores, restaurants and cafes in the US will be able to accept bitcoin payments in the near future. The press headlines focused on Strike's partnership with online merchant Shopify now also accepting bitcoin payments, but we think the other partnerships affecting physical stores are a much more significant milestone in the story and evolution of bitcoin usage as a medium of payment. Of course, these companies will need to convince consumers to give up their bitcoin for goods and services too.

Aren't transaction costs too high? The average fee to transact bitcoin on the underlying blockchain is around \$1.50, which may sound low, but that fee is highly variable and dependent on demand. For example, the average fee was as high as \$60 in April 2021 when bitcoin was trading above \$60k. If you want to buy a \$5 coffee, paying a 30% fee just doesn't make sense. This is where alternative scaling solutions come in, which reduce some of the computational load for the underlying Bitcoin blockchain system by sending only some transactions to be checked by the miners. The fee to send a bitcoin transaction using the Lightning Network is close to zero, making it much more practical for small payments that would otherwise be made using a debit card. Strike's proposed payment system is utilising the Lightning Network.

**Do shops accept bitcoin?** Rising consumer interest in the crypto markets has mainly been related to the exponential asset gains. As crypto is considered a digital currency for the internet, some online retailers have been accepting bitcoin and other cryptos for several years, but the list has remained limited so far. Only 8 out of the top 500 online retailers accept bitcoin today.

We think that physical store acceptance of crypto is more important to monitor, as over 85% of sales in the US occur in stores rather than online. In our

MORGAN STANLEY & CO. INTERNATIONAL PLC+

Sheena Shah

EQUITY STRATEGIST Sheena.Shah@morganstanley.com

+44 20 7677-6457

#### **Research Reports:**

Corporate & Investment Banks: Climate, Crypto, and Competing in This Cycle
Cryptocurrency: Government-Backed NFT
Is Cryptocurrency Becoming Currency?
Takeaways from the US Executive Order on Digital
Assets

Decentralised Finance (DeFi): An Alternative Financial System?
Sustainability and Cryptocurrency: ESG Considerations
Cryptocurrency: High leverage meets regulation

Cryptocurrency: State of the bear market Cryptocurrency: It's all about the money (supply) The Escalating Financialization of Cryptocurrency Markets

Cryptocurrency vs Traditional Finance

#### Receive updates:

Click here if you if you are an institutional client of Morgan Stanley and would like to sign up to receive future cryptocurrency research.

Every week we publish a broader overview of recent fintech and crypto news. Follow the Fintech Radar by clicking here to receive the report.

Cash your FinTech Check. Listen in to the previous episode of our FinTech podcast, The FinTech Check, where we spoke with Ed Stanley, head of European Thematic Research, about the public and private market valuation delta, durability of VC funding, and the prospect of down-round IPOs. Listen here.

Morgan Stanley does and seeks to do business with companies covered in Morgan Stanley Research. As a result, investors should be aware that the firm may have a conflict of interest that could affect the objectivity of Morgan Stanley Research. Investors should consider Morgan Stanley Research as only a single factor in making their investment decision.

For analyst certification and other important disclosures, refer to the Disclosure Section, located at the end of this report

+= Analysts employed by non-U.S. affiliates are not registered with FINRA, may not be associated persons of the member and may not be subject to FINRA restrictions on communications with a subject company, public appearances and trading securities held by a research analyst account.



investigations, however, many stores that are widely reported in the press to accept crypto do not do so today, as they were initially part of trials that ended. Starbucks is one of the largest retailers that does accept crypto in its stores, after teaming up with Bakkt last year to offer crypto payment top-ups through its app. Through Flexa and Gemini Pay the following US retailers allow direct crypto payments: Barnes & Noble, Baskin-Robbins, Bed Bath & Beyond, Nordstrom and Office Depot and The Coffee Bean & Tea Leaf. A third of their transaction volumes recently have been using bitcoin, 25% in Ether and 12% in Dogecoin.

**What tech do stores need?** In the store, there are three main elements that crypto companies are working on to facilitate consumer payments:

- 1) the card, mobile app or gift card used by the consumer;
- 2) the payment terminal; and
- 3) the back end payment processing infrastructure.

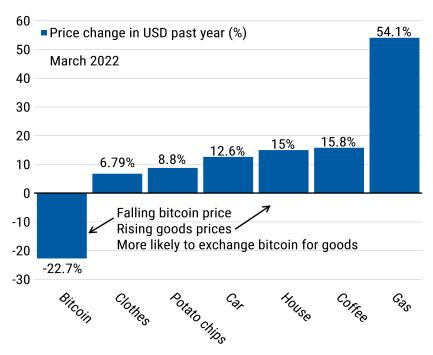
Strike works with mobile payment apps, where users may soon be able to go to a payment terminal using NCR software and scan a QR code on their phone to pay. One in six point of sale (POS) devices globally use software provided by NCR, so this announcement is significant even if only a small proportion of retail shops choose to add the crypto functionality.

Strike will allow consumers and merchants to pay and receive in both bitcoin and US dollars. The payment processing and settlement will be handled by Strike through the Lightning Network (see Exhibit 5 inside for details). In essence, Strike is directly competing with Visa Direct, which offers real time settlement. The main difference for merchants will be charged a much lower transaction fee, while the benefit for the consumer is that they can, if they want, host their bitcoin on a private, secure network, allowing an element of privacy associated with their transaction. There are advantages and disadvantages with using crypto for payments in this way, which we will explore in future reports.

Why give up bitcoin when its price is going up? When consumers exchange US dollars for a good, they value the good more than they value the US dollar they are giving up. Using bitcoin as a currency should work in the same way: consumers who exchange bitcoin for a good or service expect the value of that good to go up relative to holding onto their bitcoin. This is what we have seen on the past year. Exhibit 1 shows that bitcoin's price fell over 20%, while goods prices rose in US dollar terms, such as gas rising as much as 40% and coffee rising by 12%. In the past year, therefore, it has been better for consumers to give up bitcoin for goods, as US dollar purchasing power fell. In contrast, in 2019, these same goods prices were stable or down, while bitcoin rose by almost 80% – it was better to hold onto bitcoin than exchange for goods. In a crypto bull market, using bitcoin as a currency for goods may be considered a high hurdle to overcome.



**Exhibit 1:** Consumers are going to be more willing to give up crypto for goods if bitcoin prices are falling in USD terms, as goods prices rise



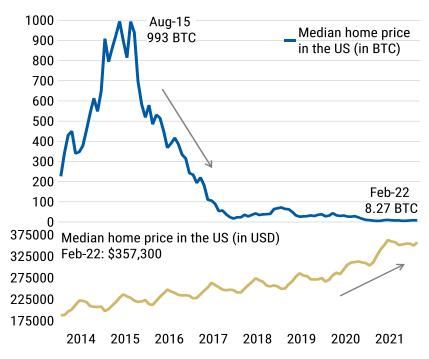
Source: Macrobond, Morgan Stanley Research

**So far we have not seen many sellers pricing goods in bitcoin.** Websites that list goods, services or real estate available to buy using cryptocurrency are still typically pricing the goods in US dollars or other fiat currencies and allowing the buyer to pay an equivalent value in crypto. Today that is mostly because bitcoin's price remains relatively volatile. Strike's proposal will allow merchants to receive US dollars, exchanged at the point of the transaction, meaning the merchant is not obliged to hold or manage bitcoin on their balance sheet and can stay away from the volatility.

It is this rapidly changing purchasing power of bitcoin or other cryptos that may entice or discourage consumers from exchanging crypto for goods and services. For example, in 2021, the median home price in the US rose by 15% when priced in US dollars but fell 28% when priced in bitcoin. The defined and slowing money supply growth of bitcoin versus the rising and theoretically unlimited money supply of the US dollar has affected their relative purchasing power. Exhibit 2 shows that the most dramatic change in purchasing power of bitcoin can be seen over 2015-2017, when the median home price fell from 993 BTC to 17 BTC.

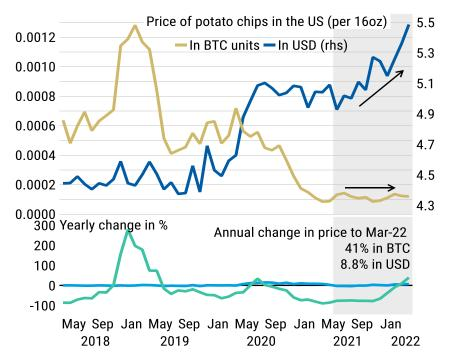
Inflation and bitcoin. The US Bureau of Labor Statistics publishes monthly prices of various goods in US dollars – a set of statistics many have been watching closely as inflation has been rising. In the year to March 2022, the price of potato chips in US dollars rose 8.8%, while the price of potato chips in bitcoin rose 41% (Exhibit 3). This historical volatility of goods priced in bitcoin has been a deterrent to the use of bitcoin as a currency (alongside a number of other logistical reasons). However, could the growing ability of merchants to accept crypto, via crypto cards or through current payment terminals, eventually lead to a fall in crypto volatility?

Exhibit 2: US homes priced in bitcoin vs homes priced in US dollars



Source: Macrobond, Morgan Stanley Research

**Exhibit 3:** Price of potato chips in US dollars and priced in bitcoin – bitcoin prices are more volatile but bitcoin has gained purchasing power for most of the time since 2019



Source: Macrobond, Morgan Stanley Research

**Isn't paying with bitcoin a taxable event?** The US considers cryptocurrency as property for tax purposes, so users will have to pay tax if they dispose of bitcoin at a profit, creating a hurdle for consumers to use their bitcoin (or other cryptos) for payments. This is why we think the first step towards mass adoption of crypto as a means of payment will be through stablecoins, where their value is



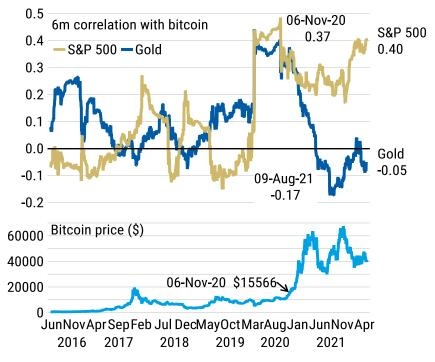
typically held stable versus the US dollar. Some senators have proposed the Virtual Currency Tax Fairness Act, which would exempt personal transactions from tax where the gains are less than \$200, but this proposal may come under considerable scrutiny as it would directly imply that crypto is a legitimate competitor currency to the US dollar.

Who is involved? There are a growing list of cryptocurrency companies offering crypto payment services, and many have teamed up with exchanges or traditional financial companies. We list a few examples here in a variety of service categories. Strike, BitPay and Gemini Pay with Flexa are focused on retail merchants. Bakkt has been offering crypto rewards for service providers such as hotels. FIS' Worldpay will offer its merchants the ability to settle payments in USDC, the USD stablecoin. According to i2c, there are over 5 million crypto cards issued, some of which we list in Exhibit 9 – many are attached to the Visa and Mastercard networks, so are widely accepted, and some offer crypto rewards. Last year Visa allowed Crypto.com to send USDC to Visa to settle a portion of its obligations for its crypto card. Few traditional banks are currently involved in crypto as we showed here, but many crypto companies offer bank-like services.

Into the metaverse. A last thought on crypto for payments. Crypto is already used as currency in the digital asset world – you mostly need ETH to purchase an NFT or the platform's crypto to buy digital land. As more brands move to advertise in the metaverse, there may be an increasing need to accept a variety of payment methods, including crypto. For example, luxury clothing brand Philipp Plein, which recently purchased digital land, started accepting 20 cryptocurrencies in its online and physical stores in August 2021, saying "we now take \$100,000 in crypto every day". Their large crypto transaction payment volume seems like an outlier today but may not be in coming years. A recent Visa study found that 24% of small businesses in 9 different countries plan to start accepting crypto payments this year.



Exhibit 4: Bitcoin's correlation with equity indices has remained high



Source: Macrobond, Morgan Stanley Research

Bitcoin's correlation with equities to stay high. This report is about the long-term transition towards payments and settlements using digital and cryptocurrencies instead of fiat currencies like the US dollar. Most market participants focus on the short-term price action, which is still highly related to global risk appetite. The correlation between bitcoin and equity indices has remained high (Exhibit 4) as both were driven by central bank stimulus, which is slowly being taken away. Crypto trading volumes are around half of the peak in November 2021, while NFT and Metaverse land prices and sales have remained low versus the respective peaks earlier in the year and late last year. As an example, an NFT of the first Tweet on Twitter was sold for \$2.9 million last year, but this week only received a bid at auction at less than 0.01% of that value. The speculative and leveraged market is affected by rising US interest rates and less stimulus. These are the times to pay attention to technological developments rather than hour-to-hour price action.





## The Bitcoin Lightning Network

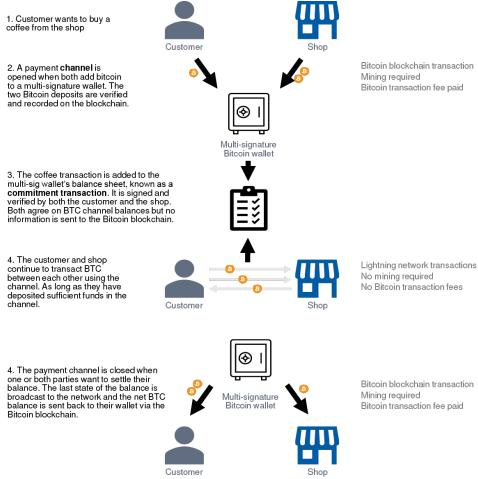
A problem with using Bitcoin for payments on a mass scale is that there is a limit to the number of transactions that can be approved every second (see Exhibit 2 here). The limitation stems from the amount of information that can checked and stored in every block. So why not just increase the amount of information per block? That was hotly debated in the early years of Bitcoin and even led to a divide within the Bitcoin development community.

Today, it has become evident that scaling solutions that take some of the computational burden away from the main Bitcoin blockchain are required for bitcoin to be used more widely as a means of payment. It isn't just Bitcoin that has issues that limit its ability to scale. A large number of cryptocurrency companies and projects are developing approaches to allow Ethereum's blockchain to also scale.

The Lightning Network is the most popular Bitcoin scaling approach and was first described in 2015. Exhibit 5 is a simplified diagram of how the Lightning Network operates. In summary, a relatively high fee is only paid when a user opens up a Lightning Network channel and when they close it, as the Bitcoin miner is required to approve the transactions. In between as many transactions as wanted can be sent with negligible cost. Note that the Lightning Network is now being applied to other cryptocurrencies too – including stablecoins.



Exhibit 5: Payments using the Bitcoin Lightning Network



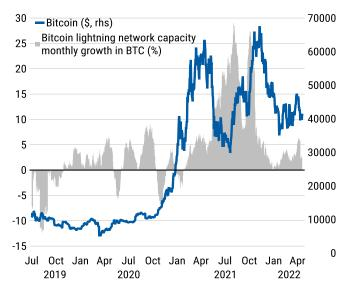
Source: Bitcoin Lightning Network (2016), Morgan Stanley Research

Here we don't show what happens if a customer wants to send bitcoin to someone they don't have an open payment channel with. That is possible as the network will find the fastest way of connecting the two parties through all the other payment channels open on the network. The system, according to its creators, is considered to be trustless as the transaction will not occur if one participant in the chain doesn't pass on the bitcoin to get to the final recipient.

Bitpay, Robinhood and others have recently announced plans to integrate the Lightning Network with their applications. It will reduce fees dramatically for users but may lead to elements of centralisation. As users need to open up a payment channel with another party, most likely they will opOpe en up with a crypto company or payment processor, such as the creators of these apps. These then act as the intermediary in the Lightning Network.

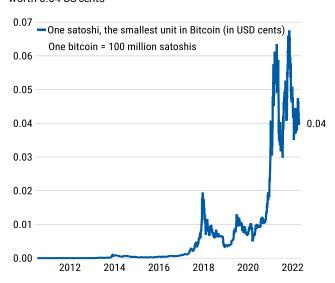


Exhibit 6: Bitcoin Lightning Network recent growth rate



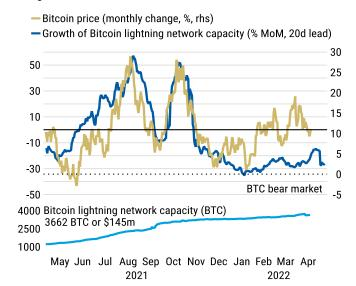
Source: Bitcoin Visuals, Morgan Stanley Research

**Exhibit 8:** The smallest unit of bitcoin that can be transacted is worth 0.04 US cents



Source: Macrobond, Morgan Stanley Research

**Exhibit 7:** Bitcoin Lightning Network tends to track prior bitcoin price changes



Source: Bitcoin Visuals, Morgan Stanley Research



# Cryptocurrency cards

Exhibit 9: Example cryptocurrency debit and credit cards

Issuing Company	Date launched	Related	Cryptos offered/supported	Mode of Payments to	Extra info	Interest rate	Charges	Reward
/isa debit card		Crypto		Customers				
Crypto.com	18-Mar-21	CRO	Supports 90 cryptos	Crypto wallet	No maximum number of transactions per month	8% CRO rewards on card spending	No cost	1) 10% on Airbnb and Expedia purchases. 2)     100% rebate for subscriptions including Amazon
Coinbase	04-Apr-19		BTC, ETH, LTC, BCH, BAT, REP, ZRX or XLM	Crypto wallet, must have a Coinbase account	Daily spending limit of \$2,500 and a daily \$1,000 ATM withdrawal limit	Earn up to 4% back in rewards	Cryptocurrency liquidation fee of nearly 2.5% and a 2% international transaction fee	Prime, Netflix and Spotify Earn either 1% back in BTC or 4% back in XLM whenever a purchase is made
Virex	09-Mar-21	WRX	Crypto to fiat (GBP, EUR & USD)	Crypto wallet, Only in WRX	Need to pay £29.99 per month to unlock the highest cashback rates. Allows you to store, transfer, and exchange between crypto and fiat	2% to 8% back in X-Points for purchases	To earn 2% is free, 4% will cost \$10 a month or \$102 annually. To earn 8% back cardholders will need to pay \$30 monthly or \$306 annually	Cryptoback™ rewards pay back up to 8% in X- D Points on all spending, online and offline
Swipe	02-Aug-20	SXP	Supports 7 cryptos	Swipe Wallet	Solid integration with Apple Pay, Samsung Pay and Google Pay	1-5% Cryptoback	2% fee for this service, unless you're a Slate card holder, in which case the fee is waived. There is also a \$25 to \$50 cost for acquiring the card in the first place	
Shakepay	03-Mar-22		BTC, ETH, Zcash and all Gemini coins	2% back in Bitcoin	Shakepay exchange only supports bitcoin and ether	1% offered as the base cashback rewards rate	No Charges	1-3% cashback rewards denominated in cryptocurrency
Monolith	28-Jun-18		ETH, DAI, MATIC, TKN, USDC, USDT	Ethereum (ETH) contract wallet	Can be added to PayPal, Curve, and Google Pay.	No Cashback on Purchase	Up to 2% fee to load up the Monolith Card.	No cashback on your purchases
Plutus	06-Mar-18	PLU	ETH, PLU	Plutus Wallet	Free trading fees with membership	3% cashback on purchases made with the Plutus Card	1.75% trading fees for start plan	3% cashback, Plutus Perks
Jnbanked formerly Blockcard)	12-Jan-22	TERN	Supports 13 cryptos	Funds deposited to Blockcard are converted to TERN	TERN must be staked in order to gain access to the best cashback rewards tiers	(1-6)% rewards in TERN	Monthly fee if the card is not used for at least \$750 in purchases. High TERN-to-USD exchange rates	No Rewards
TenX		TenX	BTC, ETH, LTC, PAY	Funds deposited to Blockcard are converted to TenX	The issuing bank for the TenX Visa card faced solvency issues in 2020	No Cashback on Purchase	The issuing bank for the TenX Visa card faced solvency issues in 2020	No Rewards
linance	13-Jul-20	BNB	Supports 30 cryptos	Funds deposited to Blockcard are converted to BNB	Cardholders must have a balance of 600 Binance Coins (BNB) and receive their cashback reward in BNB	8% cashback	Up to a 0.9% transaction fee for transactions and ATM withdrawals	No Rewards
CoinZoom	18-Mar-20		Supports 52 cryptos	CoinZoom Wallet	Offers instant transfer of Crypto to US dollars	1-5% back in Crypto on every purchase.	One-time \$10 fee for most cards	Required ZOOM Holdings to earn Rewards. 1-5 back in ZOOM, the native token based on the cheld
Mastercard debit ca	ard							Tiold
Vexo	12-Apr-20	NEXO	Supports 17 cryptos	Crypto wallet	Can only be used by borrowers on the Nexo platform	2% cashback on all purchases	The interest rates on crypto and fiat currencies range from 6% to 12%, depending on distributions and assets	2% cashback on all purchases
Bitpay	06-Jun-20		BTC, ETH, BCH, DOGE, SHIB, LTC, XRP, DAI, USDC, BUSD, WBTC, USDP, GUSD		No proprietary token	No Cashback on Purchase	Card costs \$10	No Rewards
Jphold	05-Mar-20		Supports 50 cryptos + fiat + gold, silver, platinum, palladium	Uphold Wallet	No need to convert cryptocurrency to fiat currency before using the card	2% cashback available to users	Zero commissions but fees are hidden in the exchange rates	No Rewards
Club Swan	18-Apr-21		BTC, ETH, LTC, BCH, USDT, BAT, PAX, USDC, EOS	Crypto wallet	Largest coverage amongst any card provider, with over 180+ countries.	40% on your travel, shopping, and experiences.	\$129 joining fee	Discounts on travel, cash rewards
Voyager	Not launched Yet	VGX	Only supports company's own VGX and USDC	VGX Wallet	Lets you swap USD to USDC at a 1:1 value with no additional fees	9% in USDC if hold \$100 USDC balance	Not launched yet	Not launched yet
/isa credit card								
BlockFi	23-Sep-21		BTC, ETH, LTC, PAXG, USDC, USDT, GUSD, and PAX	Bank account	Cardholders can also enjoy an upgraded 2% rewards structure when they spend more than \$50,000 each year	Earn 1.5% back in crypto on every single purchase.	14.99% - 24.99% (variable)	Earn 3.5% crypto rewards on all purchases in th first 90 days of card ownership, up to \$100 in crypto
Jpgrade	21-Jul-21		Only supports company's own currency NYDGI	Bank transfer and US dollar	This crypto card combines features of credit cards and personal loans	Earn unlimited 1.5% in Bitcoin on all purchases	No prepayment penalty, late fees, or penalty APR (8.99% – 29.99%)	
Crypterium	27-Jun-19		Supports 10 + cryptocurrencies	Crypterium Wallet	Can send crypto to practically any bank account in the world		29.99%) N/A	No Rewards
MasterCard credit	card							
Gemini	25-Sep-21		Supports 70 cryptocurrencies	Crypto wallet	Fees on transactions range from 0.5% to about 4%, depending on your specific card.	1%-3% back in crypto on every single purchase	12.99% - 23.99% (Variable)	3% back on dining (up to \$6,000 spent, then 1% 2% back on groceries 1% back on all purchases
SoFi	10-03-21		Supports 30 cryptocurrencies	Bank transfer	Cell Phone Protection (insurance coverage up to \$1000)	Earn 2% unlimited cash back when you redeem it	Charge \$10 or 5% of each balance transfer and \$10 or 5% of each cash advance	No Rewards

Source: Company websites, Morgan Stanley Research





## Disclosures

Digital assets, sometimes known as cryptocurrency, are a digital representation of a value that function as a medium of exchange, a unit of account, or a store of value, but generally do not have legal tender status. Digital assets have no intrinsic value and there is no investment underlying digital assets. The value of digital assets is derived by market forces of supply and demand, and is therefore more volatile than traditional currencies' value. Investing in digital assets is risky, and transacting in digital assets carries various risks, including but not limited to fraud, theft, market volatility, market manipulation, and cybersecurity failures—such as the risk of hacking, theft, programming bugs, and accidental loss. Additionally, there is no guarantee that any entity that currently accepts digital assets as payment will do so in the future. The volatility and unpredictability of the price of digital assets may lead to significant and immediate losses. It may not be possible to liquidate a digital assets position in a timely manner at a reasonable price.

Regulation of digital assets continues to develop globally and, as such, federal, state, or foreign governments may restrict the use and exchange of any or all digital assets, further contributing to their volatility. Digital assets stored online are not insured and do not have the same protections or safeguards of bank deposits in the US or other jurisdictions. Digital assets can be exchanged for US dollars or other currencies, but are not generally backed nor supported by any government or central bank.

Before purchasing, investors should note that risks applicable to one digital asset may not be the same risks applicable to other forms of digital assets. Markets and exchanges for digital assets are not currently regulated in the same manner and do not provide the customer protections available in equities, fixed income, options, futures, commodities or foreign exchange markets.

Morgan Stanley and its affiliates do business that may relate to some of the digital assets or other related products discussed in Morgan Stanley Research. These could include market making, providing liquidity, fund management, commercial banking, extension of credit, investment services and investment banking.



### **Disclosure Section**

The information and opinions in Morgan Stanley Research were prepared or are disseminated by Morgan Stanley & Co. LLC and/or Morgan Stanley C.T.V.M. S.A. and/or Morgan Stanley México, Casa de Bolsa, S.A. de C.V. and/or Morgan Stanley Canada Limited and/or Morgan Stanley & Co. International plc and/or Morgan Stanley Europe S.E. and/or RMB Morgan Stanley Proprietary Limited and/or Morgan Stanley MUFG Securities Co., Ltd. and/or Morgan Stanley Capital Group Japan Co., Ltd. and/or Morgan Stanley Asia Limited and/or Morgan Stanley Asia (Singapore) Pte. (Registration number 199206298Z) and/or Morgan Stanley Asia (Singapore) Securities Pte Ltd (Registration number 200008434H), regulated by the Monetary Authority of Singapore (which accepts legal responsibility for its contents and should be contacted with respect to any matters arising from, or in connection with, Morgan Stanley Research) and/or Morgan Stanley Taiwan Limited and/or Morgan Stanley & Co International plc, Seoul Branch, and/or Morgan Stanley Australia Limited (A.B.N. 67 003 734 576, holder of Australian financial services license No. 233742, which accepts responsibility for its contents), and/or Morgan Stanley Ltd (A.B.N. 19 009 145 555, holder of Australian financial services license No. 240813, which accepts responsibility for its contents), and/or Morgan Stanley India Company Private Limited, regulated by the Securities and Exchange Board of India ("SEBI") and holder of licenses as a Research Analyst (SEBI Registration No. INH0000011203), and depository participant with National Securities Depository Limited (SEBI Registration No. INHDP-NSDL-372-2014) which accepts the responsibility for its contents and should be contacted with respect to any matters arising from, or in connection with, Morgan Stanley Research, and their affiliates (collectively, "Morgan Stanley").

For important disclosures, stock price charts and equity rating histories regarding companies that are the subject of this report, please see the Morgan Stanley Research Disclosure Website at www.morganstanley.com/researchdisclosures, or contact your investment representative or Morgan Stanley Research at 1585 Broadway, (Attention: Research Management), New York, NY, 10036 USA.

For valuation methodology and risks associated with any recommendation, rating or price target referenced in this research report, please contact the Client Support Team as follows: US/Canada +1 800 303-2495; Hong Kong +852 2848-5999; Latin America +1 718 754-5444 (U.S.); London +44 (0)20-7425-8169; Singapore +65 6834-6860; Sydney +61 (0)2-9770-1505; Tokyo +81 (0)3-6836-9000. Alternatively you may contact your investment representative or Morgan Stanley Research at 1585 Broadway, (Attention: Research Management), New York, NY 10036 USA.

### **Analyst Certification**

The following analysts hereby certify that their views about the companies and their securities discussed in this report are accurately expressed and that they have not received and will not receive direct or indirect compensation in exchange for expressing specific recommendations or views in this report: James E Faucette; Sheena Shah.

### **Global Research Conflict Management Policy**

Morgan Stanley Research has been published in accordance with our conflict management policy, which is available at www.morganstanley.com/institutional/research/conflictpolicies. A Portuguese version of the policy can be found at www.morganstanley.com.br

### Important Regulatory Disclosures on Subject Companies

The equity research analysts or strategists principally responsible for the preparation of Morgan Stanley Research have received compensation based upon various factors, including quality of research, investor client feedback, stock picking, competitive factors, firm revenues and overall investment banking revenues. Equity Research analysts' or strategists' compensation is not linked to investment banking or capital markets transactions performed by Morgan Stanley or the profitability or revenues of particular trading desks.

Morgan Stanley and its affiliates do business that relates to companies/instruments covered in Morgan Stanley Research, including market making, providing liquidity, fund management, commercial banking, extension of credit, investment services and investment banking. Morgan Stanley sells to and buys from customers the securities/instruments of companies covered in Morgan Stanley Research on a principal basis. Morgan Stanley may have a position in the debt of the Company or instruments discussed in this report. Morgan Stanley trades or may trade as principal in the debt securities (or in related derivatives) that are the subject of the debt research report.

Certain disclosures listed above are also for compliance with applicable regulations in non-US jurisdictions.

#### STOCK RATINGS

Morgan Stanley uses a relative rating system using terms such as Overweight, Equal-weight, Not-Rated or Underweight (see definitions below). Morgan Stanley does not assign ratings of Buy, Hold or Sell to the stocks we cover. Overweight, Equal-weight, Not-Rated and Underweight are not the equivalent of buy, hold and sell. Investors should carefully read the definitions of all ratings used in Morgan Stanley Research. In addition, since Morgan Stanley Research contains more complete information concerning the analyst's views, investors should carefully read Morgan Stanley Research, in its entirety, and not infer the contents from the rating alone. In any case, ratings (or research) should not be used or relied upon as investment advice. An investor's decision to buy or sell a stock should depend on individual circumstances (such as the investor's existing holdings) and other considerations.

#### **Global Stock Ratings Distribution**

(as of March 31, 2022)

The Stock Ratings described below apply to Morgan Stanley's Fundamental Equity Research and do not apply to Debt Research produced by the Firm. For disclosure purposes only (in accordance with FINRA requirements), we include the category headings of Buy, Hold, and Sell alongside our ratings of Overweight, Equal-weight, Not-Rated and Underweight. Morgan Stanley does not assign ratings of Buy, Hold or Sell to the stocks we cover. Overweight, Equal-weight, Not-Rated and Underweight are not the equivalent of buy, hold, and sell but represent recommended relative weightings (see definitions below). To satisfy regulatory requirements, we correspond Overweight, our most positive stock rating, with a buy recommendation; we correspond Equal-weight and Not-Rated to hold and Underweight to sell recommendations, respectively.



	COVERAGE UNIVERSE		INVESTMENT BANKING CLIENTS (IBC)			OTHER MATERIAL INVESTMENT SERVICES CLIENTS (MISC)	
STOCK RATING	COUNT	% OF	COUNT	% OF	% OF	COUNT	% OF
CATEGORY		TOTAL		TOTAL IBC	RATING		TOTAL
		CATEGOR		CATEGORY		OTHER	
							MISC
Overweight/Buy	1438	41%	366	45%	25%	630	41%
Equal-weight/Hold	1539	44%	365	45%	24%	712	46%
Not-Rated/Hold	0	0%	0	0%	0%	0	0%
Underweight/Sell	552	16%	87	11%	16%	207	13%
TOTAL	3,529		818			1549	

Data include common stock and ADRs currently assigned ratings. Investment Banking Clients are companies from whom Morgan Stanley received investment banking compensation in the last 12 months. Due to rounding off of decimals, the percentages provided in the "% of total" column may not add up to exactly 100 percent.

### **Analyst Stock Ratings**

Overweight (O or Over) - The stock's total return is expected to exceed the total return of the relevant country MSCI Index or the average total return of the analyst's industry (or industry team's) coverage universe, on a risk-adjusted basis over the next 12-18 months.

Equal-weight (E or Equal) - The stock's total return is expected to be in line with the total return of the relevant country MSCI Index or the average total return of the analyst's industry (or industry team's) coverage universe, on a risk-adjusted basis over the next 12-18 months.

Not-Rated (NR) - Currently the analyst does not have adequate conviction about the stock's total return relative to the relevant country MSCI Index or the average total return of the analyst's industry (or industry team's) coverage universe, on a risk-adjusted basis, over the next 12-18 months.

Underweight (U or Under) - The stock's total return is expected to be below the total return of the relevant country MSCI Index or the average total return of the analyst's industry (or industry team's) coverage universe, on a risk-adjusted basis, over the next 12-18 months.

Unless otherwise specified, the time frame for price targets included in Morgan Stanley Research is 12 to 18 months.

### **Analyst Industry Views**

Attractive (A): The analyst expects the performance of his or her industry coverage universe over the next 12-18 months to be attractive vs. the relevant broad market benchmark, as indicated below.

In-Line (I): The analyst expects the performance of his or her industry coverage universe over the next 12-18 months to be in line with the relevant broad market benchmark, as indicated below.

Cautious (C): The analyst views the performance of his or her industry coverage universe over the next 12-18 months with caution vs. the relevant broad market benchmark, as indicated below.

Benchmarks for each region are as follows: North America - S&P 500; Latin America - relevant MSCI country index or MSCI Latin America Index; Europe - MSCI Europe; Japan - TOPIX; Asia - relevant MSCI country index or MSCI sub-regional index or MSCI AC Asia Pacific ex Japan Index.

### Important Disclosures for Morgan Stanley Smith Barney LLC & E\*TRADE Securities LLC Customers

Important disclosures regarding the relationship between the companies that are the subject of Morgan Stanley Research and Morgan Stanley Smith Barney LLC or Morgan Stanley or any of their affiliates, are available on the Morgan Stanley Wealth Management disclosure website at www.morganstanley.com/online/researchdisclosures. For Morgan Stanley specific disclosures, you may refer to www.morganstanley.com/researchdisclosures.

Each Morgan Stanley research report is reviewed and approved on behalf of Morgan Stanley Smith Barney LLC and E\*TRADE Securities LLC. This review and approval is conducted by the same person who reviews the research report on behalf of Morgan Stanley. This could create a conflict of interest.

### **Other Important Disclosures**

Morgan Stanley Research policy is to update research reports as and when the Research Analyst and Research Management deem appropriate, based on developments with the issuer, the sector, or the market that may have a material impact on the research views or opinions stated therein. In addition, certain Research publications are intended to be updated on a regular periodic basis (weekly/monthly/quarterly/annual) and will ordinarily be updated with that frequency, unless the Research Analyst and Research Management determine that a different publication schedule is appropriate based on current conditions. Morgan Stanley is not acting as a municipal advisor and the opinions or views contained herein are not intended to be, and do not constitute, advice within the meaning of Section 975 of the Dodd-Frank Wall Street Reform and Consumer Protection Act.

Morgan Stanley produces an equity research product called a "Tactical Idea." Views contained in a "Tactical Idea" on a particular stock may be contrary to the recommendations or views expressed in research on the same stock. This may be the result of differing time horizons, methodologies, market events, or other factors. For all research available on a particular stock, please contact your sales representative or go to Matrix at http://www.morganstanley.com/matrix. Morgan Stanley Research is provided to our clients through our proprietary research portal on Matrix and also distributed electronically by Morgan Stanley to clients. Certain, but not all, Morgan Stanley Research products are also made available to clients through third-party vendors or redistributed to clients through alternate electronic means as a convenience. For access to all available Morgan Stanley Research, please contact your sales representative or go to Matrix at http://www.morganstanley.com/matrix.

Any access and/or use of Morgan Stanley Research is subject to Morgan Stanley's Terms of Use (http://www.morganstanley.com/terms.html). By accessing and/or using Morgan Stanley Research, you are indicating that you have read and agree to be bound by our Terms of Use

(http://www.morganstanley.com/terms.html). In addition you consent to Morgan Stanley processing your personal data and using cookies in accordance with our Privacy Policy and our Global Cookies Policy (http://www.morganstanley.com/privacy\_pledge.html), including for the purposes of setting your preferences and to collect readership data so that we can deliver better and more personalized service and products to you. To find out more information about how Morgan Stanley processes personal data, how we use cookies and how to reject cookies see our Privacy Policy and our Global Cookies Policy (http://www.morganstanley.com/privacy\_pledge.html).

If you do not agree to our Terms of Use and/or if you do not wish to provide your consent to Morgan Stanley processing your personal data or using cookies please do not access our research.

Morgan Stanley Research does not provide individually tailored investment advice. Morgan Stanley Research has been prepared without regard to the



circumstances and objectives of those who receive it. Morgan Stanley recommends that investors independently evaluate particular investments and strategies, and encourages investors to seek the advice of a financial adviser. The appropriateness of an investment or strategy will depend on an investor's circumstances and objectives. The securities, instruments, or strategies discussed in Morgan Stanley Research may not be suitable for all investors, and certain investors may not be eligible to purchase or participate in some or all of them. Morgan Stanley Research is not an offer to buy or sell or the solicitation of an offer to buy or sell any security/instrument or to participate in any particular trading strategy. The value of and income from your investments may vary because of changes in interest rates, foreign exchange rates, default rates, prepayment rates, securities/instruments prices, market indexes, operational or financial conditions of companies or other factors. There may be time limitations on the exercise of options or other rights in securities/instruments transactions. Past performance is not necessarily a guide to future performance. Estimates of future performance are based on assumptions that may not be realized. If provided, and unless otherwise stated, the closing price on the cover page is that of the primary exchange for the subject company's securities/instruments.

The fixed income research analysts, strategists or economists principally responsible for the preparation of Morgan Stanley Research have received compensation based upon various factors, including quality, accuracy and value of research, firm profitability or revenues (which include fixed income trading and capital markets profitability or revenues), client feedback and competitive factors. Fixed Income Research analysts', strategists' or economists' compensation is not linked to investment banking or capital markets transactions performed by Morgan Stanley or the profitability or revenues of particular trading desks.

The "Important Regulatory Disclosures on Subject Companies" section in Morgan Stanley Research lists all companies mentioned where Morgan Stanley owns 1% or more of a class of common equity securities of the companies. For all other companies mentioned in Morgan Stanley Research, Morgan Stanley may have an investment of less than 1% in securities/instruments or derivatives of securities/instruments of companies and may trade them in ways different from those discussed in Morgan Stanley Research. Employees of Morgan Stanley not involved in the preparation of Morgan Stanley Research may have investments in securities/instruments or derivatives of securities/instruments of companies mentioned and may trade them in ways different from those discussed in Morgan Stanley Research. Derivatives may be issued by Morgan Stanley or associated persons.

With the exception of information regarding Morgan Stanley, Morgan Stanley Research is based on public information. Morgan Stanley makes every effort to use reliable, comprehensive information, but we make no representation that it is accurate or complete. We have no obligation to tell you when opinions or information in Morgan Stanley Research change apart from when we intend to discontinue equity research coverage of a subject company. Facts and views presented in Morgan Stanley Research have not been reviewed by, and may not reflect information known to, professionals in other Morgan Stanley business areas, including investment banking personnel.

Morgan Stanley Research personnel may participate in company events such as site visits and are generally prohibited from accepting payment by the company of associated expenses unless pre-approved by authorized members of Research management.

Morgan Stanley may make investment decisions that are inconsistent with the recommendations or views in this report.

To our readers based in Taiwan or trading in Taiwan securities/instruments: Information on securities/instruments that trade in Taiwan is distributed by Morgan Stanley Taiwan Limited ("MSTL"). Such information is for your reference only. The reader should independently evaluate the investment risks and is solely responsible for their investment decisions. Morgan Stanley Research may not be distributed to the public media or quoted or used by the public media without the express written consent of Morgan Stanley. Any non-customer reader within the scope of Article 7-1 of the Taiwan Stock Exchange Recommendation Regulations accessing and/or receiving Morgan Stanley Research is not permitted to provide Morgan Stanley Research to any third party (including but not limited to related parties, affiliated companies and any other third parties) or engage in any activities regarding Morgan Stanley Research which may create or give the appearance of creating a conflict of interest. Information on securities/instruments that do not trade in Taiwan is for informational purposes only and is not to be construed as a recommendation or a solicitation to trade in such securities/instruments. MSTL may not execute transactions for clients in these securities/instruments.

Certain information in Morgan Stanley Research was sourced by employees of the Shanghai Representative Office of Morgan Stanley Asia Limited for the use of Morgan Stanley Asia Limited.

Morgan Stanley is not incorporated under PRC law and the research in relation to this report is conducted outside the PRC. Morgan Stanley Research does not constitute an offer to sell or the solicitation of an offer to buy any securities in the PRC. PRC investors shall have the relevant qualifications to invest in such securities and shall be responsible for obtaining all relevant approvals, licenses, verifications and/or registrations from the relevant governmental authorities themselves. Neither this report nor any part of it is intended as, or shall constitute, provision of any consultancy or advisory service of securities investment as defined under PRC law. Such information is provided for your reference only.

Morgan Stanley Research is disseminated in Brazil by Morgan Stanley C.T.V.M. S.A. located at Av. Brigadeiro Faria Lima, 3600, 6th floor, São Paulo - SP, Brazil; and is regulated by the Comissão de Valores Mobiliários; in Mexico by Morgan Stanley México, Casa de Bolsa, S.A. de C.V which is regulated by Comision Nacional Bancaria y de Valores. Paseo de los Tamarindos 90, Torre 1, Col. Bosques de las Lomas Floor 29, 05120 Mexico City; in Japan by Morgan Stanley MUFG Securities Co., Ltd. and, for Commodities related research reports only, Morgan Stanley Capital Group Japan Co., Ltd. in Hong Kong by Morgan Stanley Asia Limited (which accepts responsibility for its contents) and by Morgan Stanley Asia International Limited, Hong Kong Branch; in Singapore by Morgan Stanley Asia (Singapore) Pte. (Registration number 199206298Z) and/or Morgan Stanley Asia (Singapore) Securities Pte Ltd (Registration number 200008434H), regulated by the Monetary Authority of Singapore (which accepts legal responsibility for its contents and should be contacted with respect to any matters arising from, or in connection with, Morgan Stanley Research) and by Morgan Stanley Asia International Limited, Singapore Branch (Registration number T11FC0207F); in Australia to "wholesale clients" within the meaning of the Australian Corporations Act by Morgan Stanley Australia Limited A.B.N. 67 003 734 576, holder of Australian financial services license No. 233742, which accepts responsibility for its contents; in Australia to "wholesale clients" and "retail clients" within the meaning of the Australian Corporations Act by Morgan Stanley Wealth Management Australia Pty Ltd (A.B.N. 19 009 145 555, holder of Australian financial services license No. 240813, which accepts responsibility for its contents; in Korea by Morgan Stanley & Co International plc, Seoul Branch; in India by Morgan Stanley India Company Private Limited; in Canada by Morgan Stanley Canada Limited, which has approved of and takes responsibility for its contents in Canada; in Germany and the European Economic Area where required by Morgan Stanley Europe S.E., authorised and regulated by Bundesanstalt fuer Finanzdienstleistungsaufsicht (BaFin) under the reference number 149169; in the US by Morgan Stanley & Co. LLC, which accepts responsibility for its contents. Morgan Stanley & Co. International plc, authorized by the Prudential Regulatory Authority and regulated by the Financial Conduct Authority and the Prudential Regulatory Authority, disseminates in the UK research that it has prepared, and approves solely for the purposes of section 21 of the Financial Services and Markets Act 2000, research which has been prepared by any of its affiliates. RMB Morgan Stanley Proprietary Limited is a member of the JSE Limited and A2X (Pty) Ltd. RMB Morgan Stanley Proprietary Limited is a joint venture owned equally by Morgan Stanley International Holdings Inc. and RMB Investment Advisory (Proprietary) Limited, which is wholly owned by FirstRand Limited. The information in Morgan Stanley Research is being disseminated by Morgan Stanley Saudi Arabia, regulated by the Capital Market Authority in the Kingdom of Saudi Arabia, and is directed at Sophisticated investors only.

The information in Morgan Stanley Research is being communicated by Morgan Stanley & Co. International plc (DIFC Branch), regulated by the Dubai Financial Services Authority (the DFSA), and is directed at Professional Clients only, as defined by the DFSA. The financial products or financial services to which this research relates will only be made available to a customer who we are satisfied meets the regulatory criteria to be a Professional Client. The information in Morgan Stanley Research is being communicated by Morgan Stanley & Co. International plc (QFC Branch), regulated by the Qatar Financial Centre Regulatory Authority (the QFCRA), and is directed at business customers and market counterparties only and is not intended for Retail Customers as defined by the QFCRA.

As required by the Capital Markets Board of Turkey, investment information, comments and recommendations stated here, are not within the scope of investment advisory activity. Investment advisory service is provided exclusively to persons based on their risk and income preferences by the authorized firms.



Comments and recommendations stated here are general in nature. These opinions may not fit to your financial status, risk and return preferences. For this reason, to make an investment decision by relying solely to this information stated here may not bring about outcomes that fit your expectations. The trademarks and service marks contained in Morgan Stanley Research are the property of their respective owners. Third-party data providers make no warranties or representations relating to the accuracy, completeness, or timeliness of the data they provide and shall not have liability for any damages relating to such data. The Global Industry Classification Standard (GICS) was developed by and is the exclusive property of MSCI and S&P. Morgan Stanley Research, or any portion thereof may not be reprinted, sold or redistributed without the written consent of Morgan Stanley. Indicators and trackers referenced in Morgan Stanley Research may not be used as, or treated as, a benchmark under Regulation EU 2016/1011, or any other similar framework

The issuers and/or fixed income products recommended or discussed in certain fixed income research reports may not be continuously followed. Accordingly, investors should regard those fixed income research reports as providing stand-alone analysis and should not expect continuing analysis or additional reports relating to such issuers and/or individual fixed income products.

Digital assets, sometimes known as cryptocurrency, are a digital representation of a value that function as a medium of exchange, a unit of account, or a store of value, but generally do not have legal tender status. Digital assets have no intrinsic value and there is no investment underlying digital assets. The value of digital assets is derived by market forces of supply and demand, and is therefore more volatile than traditional currencies' value. Investing in digital assets is risky, and transacting in digital assets carries various risks, including but not limited to fraud, theft, market volatility, market manipulation, and cybersecurity failures—such as the risk of hacking, theft, programming bugs, and accidental loss. Additionally, there is no guarantee that any entity that currently accepts digital assets as payment will do so in the future. The volatility and unpredictability of the price of digital assets may lead to significant and immediate losses. It may not be possible to liquidate a digital assets position in a timely manner at a reasonable price. Regulation of digital assets continues to develop globally and, as such, federal, state, or foreign governments may restrict the use and exchange of any or all digital assets, further contributing to their volatility. Digital assets stored online are not insured and do not have the same protections or safeguards of bank deposits in the US or other jurisdictions. Digital assets can be exchanged for US dollars or other currencies, but are not generally backed nor supported by any government or central bank. Before purchasing, investors should note that risks applicable to one digital asset may not be the same risks applicable to other forms of digital assets. Markets and exchanges for digital assets are not currently regulated in the same manner and do not provide the customer protections available in equities, fixed income, options, futures, commodities or foreign exchange markets. Morgan Stanley and its affiliates do business that may relate to some of

Morgan Stanley may hold, from time to time, material financial and commercial interests regarding the company subject to the Research report.

© 2022 Morgan Stanley